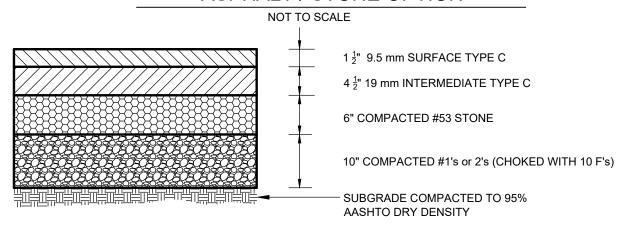


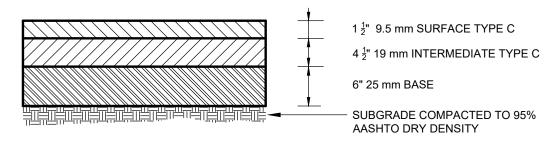
ARTERIAL / HEAVY INDUSTRIAL PAVEMENT SECTION (NEW CONSTRUCTION)

ASPHALT / STONE OPTION



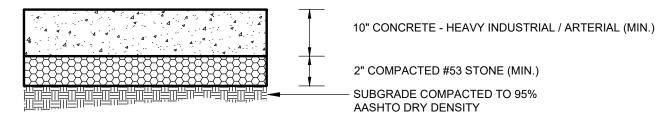
FULL DEPTH PAVEMENT OPTION

NOT TO SCALE



CONCRETE PAVEMENT OPTION

NOT TO SCALE



DATE: 05/03/21 NOT TO SCALE APPROVED BY: P.Z. SHEET NO: SECTIONS 14